Rust Analytics for Software Heritage **Challenges and results**

Tommaso Fontana, Sebastiano Vigna, Stefano Zacchiroli

Partially supported by project SERICS (PE00000014) under the NRRP MUR program funded by the EU - NGEU, and by project ANR COREGRAPHIE, grant ANR-20-CE23-0002 of the French Agence Nationale de la Recherche



to attack specific algorithmic problems related to the web

• A laboratory established in the late 90s at the Università degli Studi di Milano

- A laboratory established in the late 90s at the Università degli Studi di Milano to attack specific algorithmic problems related to the web
- Expanded later into the study of social networks

- A laboratory established in the late 90s at the Università degli Studi di Milano to attack specific algorithmic problems related to the web
- Expanded later into the study of social networks
- Besides scientific publications, several open-source Java projects

- A laboratory established in the late 90s at the Università degli Studi di Milano to attack specific algorithmic problems related to the web
- Expanded later into the study of social networks
- Besides scientific publications, several open-source Java projects
- For example, fastutil is currently used by 775 open-source Java projects in the Maven Central repository

- A laboratory established in the late 90s at the Università degli Studi di Milano to attack specific algorithmic problems related to the web
- Expanded later into the study of social networks
- Besides scientific publications, several open-source Java projects
- For example, fastutil is currently used by 775 open-source Java projects in the Maven Central repository
- We aim at strong theoretical results that have an actual impact on the industry

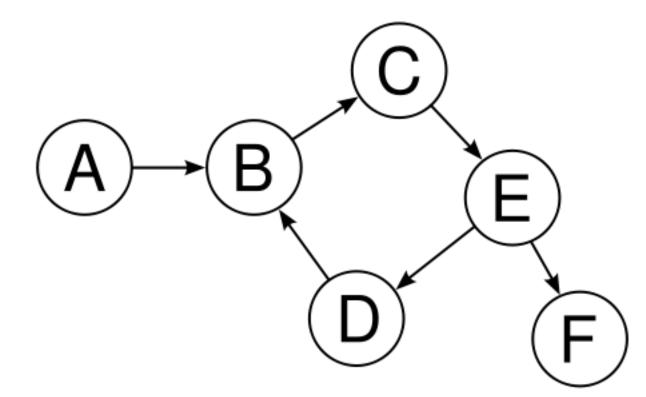


- A laboratory established in the late 90s at the Università degli Studi di Milano to attack specific algorithmic problems related to the web
- Expanded later into the study of social networks
- Besides scientific publications, several open-source Java projects
- For example, fastutil is currently used by 775 open-source Java projects in the Maven Central repository
- We aim at strong theoretical results that have an actual impact on the industry
- We also harvest data such as web snapshots and make them publicly available for researchers

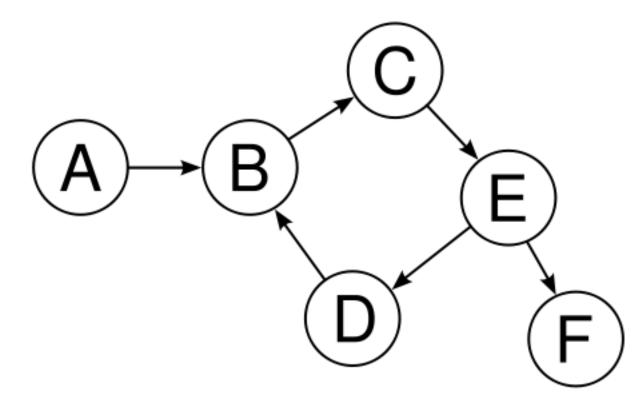


• Today we found very large graphs all over the place

• Today we found very large graphs all over the place



- Today we found very large graphs all over the place
- Web snapshots, social networks, biological graphs, ...



- Today we found very large graphs all over the place
- Web snapshots, social networks, biological graphs, ...

- Today we found very large graphs all over the place
- Web snapshots, social networks, biological graphs, ...



- Today we found very large graphs all over the place
- Web snapshots, social networks, biological graphs, ...
- Very large graphs require new approaches



- Today we found very large graphs all over the place
- Web snapshots, social networks, biological graphs, ...
- Very large graphs require new approaches
- Standard representations in main memory are either impossible (graph too large) or impossibly expensive (many TB of core memory)

- in over the place

- Today we found very large graphs all over the place
- Web snapshots, social networks, biological graphs, ...
- Very large graphs require new approaches
- Standard representations in main memory are either impossible (graph too large) or impossibly expensive (many TB of core memory)
- Distributed approaches spend an impossible amount of time distributing data among nodes

- Today we found very large graphs all over the place
- Web snapshots, social networks, biological graphs, ...
- Very large graphs require new approaches
- Standard representations in main memory are either impossible (graph too large) or impossibly expensive (many TB of core memory)
- Distributed approaches spend an impossible amount of time distributing data among nodes
- What can we do?

• An open-source framework for data analytics on very large graphs

- An open-source framework for data analytics on very large graphs
- One of the most long-lived projects of this kind (>20 years!)

- An open-source framework for data analytics on very large graphs
- One of the most long-lived projects of this kind (>20 years!)
- Hundreds of publications in major conferences and journals using it (>1500 references)

- An open-source framework for data analytics on very large graphs
- One of the most long-lived projects of this kind (>20 years!)
- Hundreds of publications in major conferences and journals using it (>1500 references)
- In 2011 news went around the world: Facebook had four degrees of separation

- An open-source framework for data analytics on very large graphs
- One of the most long-lived projects of this kind (>20 years!)
- Hundreds of publications in major conferences and journals using it (>1500 references)

In 2011 news went around the world: Facebook had four degrees of separation



- An open-source framework for data analytics on very large graphs
- One of the most long-lived projects of this kind (>20 years!)
- Hundreds of publications in major conferences and journals using it (>1500 references)
- In 2011 news went around the world: Facebook had four degrees of separation

- An open-source framework for data analytics on very large graphs
- One of the most long-lived projects of this kind (>20 years!)
- Hundreds of publications in major conferences and journals using it (>1500 references)
- In 2011 news went around the world: Facebook had four degrees of separation
- The measurement was performed at Facebook in collaboration with our group using WebGraph (at that time, 700M nodes,

- An open-source framework for data analytics on very large graphs
- One of the most long-lived projects of this kind (>20 years!)
- Hundreds of publications in major conferences and journals using it (>1500 references)
- In 2011 news went around the world: Facebook had four degrees of separation
- The measurement was performed at Facebook in collaboration with our group using WebGraph (at that time, 700M nodes,
- Note: the data structures currently used by Facebook for storing the friendship graph were suggested by us following this interaction



One of the largest graphs of human activity available





- One of the largest graphs of human activity available
- 34 billion nodes, 517 billion arcs (September 2023)



- One of the largest graphs of human activity available
- 34 billion nodes, 517 billion arcs (September 2023)
- Constantly increasing



- One of the largest graphs of human activity available
- 34 billion nodes, 517 billion arcs (September 2023)
- Constantly increasing
- Represented by WebGraph in 176GB instead of 4TB!

Software Heritage THE GREAT LIBRARY OF SOURCE CODE



- One of the largest graphs of human activity available
- 34 billion nodes, 517 billion arcs (September 2023)
- Constantly increasing
- Represented by WebGraph in 176GB instead of 4TB!
- collaboration between Inria and the Università degli Studi di Milano



The current WebGraph-based pipeline for graph analytics was born out of a



- One of the largest graphs of human activity available
- 34 billion nodes, 517 billion arcs (September 2023)
- Constantly increasing
- Represented by WebGraph in 176GB instead of 4TB!
- collaboration between Inria and the Università degli Studi di Milano
- plagiarism detection, clone detection, etc., at an unprecedented scale



The current WebGraph-based pipeline for graph analytics was born out of a

Storing explicitly the graph makes it possible to perform provenance analysis,



- One of the largest graphs of human activity available
- 34 billion nodes, 517 billion arcs (September 2023)
- Constantly increasing
- Represented by WebGraph in 176GB instead of 4TB!
- collaboration between Inria and the Università degli Studi di Milano
- plagiarism detection, clone detection, etc., at an unprecedented scale
- Still, Java started to get in the way




The current WebGraph-based pipeline for graph analytics was born out of a

Storing explicitly the graph makes it possible to perform provenance analysis,




Why Rust






• A new, high-performance, safe language






- A new, high-performance, safe language
- Memory safe (as Java), but with zero-cost abstractions






- A new, high-performance, safe language
- Memory safe (as Java), but with zero-cost abstractions
- Arrays as large as memory allows





- A new, high-performance, safe language
- Memory safe (as Java), but with zero-cost abstractions
- Arrays as large as memory allows
- Fine-grained access to OS facilities





- A new, high-performance, safe language
- Memory safe (as Java), but with zero-cost abstractions
- Arrays as large as memory allows
- Fine-grained access to OS facilities
- Modern, functional-inspired idiomatic programming






- A new, high-performance, safe language
- Memory safe (as Java), but with zero-cost abstractions
- Arrays as large as memory allows
- Fine-grained access to OS facilities
- Modern, functional-inspired idiomatic programming
- First language after C to be integrated in the Linux kernel





- A new, high-performance, safe language
- Memory safe (as Java), but with zero-cost abstractions
- Arrays as large as memory allows
- Fine-grained access to OS facilities
- Modern, functional-inspired idiomatic programming
- First language after C to be integrated in the Linux kernel
- Rapidly adopted by the industry (Google, Facebook, ...)





Milano

Collaboration between Inria / Télécom Paris and the Università degli Studi di

- Milano

Collaboration between Inria / Télécom Paris and the Università degli Studi di

• > 100,000 committed lines of code in about eight months, > 50,000 present

- Collaboration between Inria / Télécom Paris and the Università degli Studi di Milano
- > 100,000 committed lines of code in about eight months, > 50,000 present
- New graph-analytics pipeline (still some steps to replace)

- Collaboration between Inria / Télécom Paris and the Università degli Studi di Milano
- > 100,000 committed lines of code in about eight months, > 50,000 present
- New graph-analytics pipeline (still some steps to replace)
- Open to new compression models (hardwired in the Java version)

- Collaboration between Inria / Télécom Paris and the Università degli Studi di Milano
- > 100,000 committed lines of code in about eight months, > 50,000 present
- New graph-analytics pipeline (still some steps to replace)
- Open to new compression models (hardwired in the Java version)
- More predictable performance, and almost three times faster!

- Collaboration between Inria / Télécom Paris and the Università degli Studi di Milano
- > 100,000 committed lines of code in about eight months, > 50,000 present
- New graph-analytics pipeline (still some steps to replace)
- Open to new compression models (hardwired in the Java version)
- More predictable performance, and almost three times faster!
- Many satellite open-source projects released to the community

- Collaboration between Inria / Télécom Paris and the Università degli Studi di Milano
- > 100,000 committed lines of code in about eight months, > 50,000 present
- New graph-analytics pipeline (still some steps to replace)
- Open to new compression models (hardwired in the Java version)
- More predictable performance, and almost three times faster!
- Many satellite open-source projects released to the community
- Ready for the future growth of Software Heritage